


 $I_{pn} = 50...500A$













Features

- Split core type
- Open loop current sensor
- Voltage output
- Panel mounting type

Advantage

- Good linearity
- No insertion losses
- Low power consumption

Applications

- Used for measurement of electric DC current
- Pulsed in electric & electronic equipment

Application domain

- Commercial
- Industrial

Standards

- EN 50178
- UL508

Insulation Characteristics

Parameters	Symbol	Value	Units
Dielectric strength between primary and secondary terminals,50Hz, 60 seconds	V _d	3.0	kV
Comparative Tracking Index	CTI	250	V
Insulation Resistance at 500 VDC	R _{IS}	>100	ΜΩ
Creepage distance		34.00	mm
Clearance distance		23.00	mm



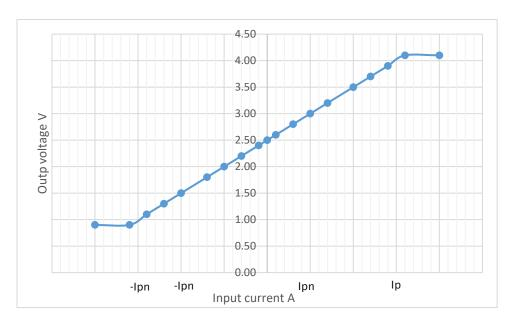
Product Range

Product code	Primary nominal current (Ipn)	Primary measuring range (Ip)
HJ050T09	50A	± 100A
HJ100T09	100A	± 200A
HJ200T09	200A	± 400A
HJ300T09	300A	± 600A
HJ400T09	400A	± 800A
HJ500T09	500A	± 800A

Specifications (Unless otherwise specified temperature is 25°C)

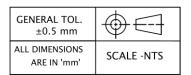
Parameters	Symbol	Condition	Min	Тур	Max	Units
Burden resistance	R _P		2			kΩ
Output offset voltage	V_{off}	at I _P = 0		2.5± 0.025		V
Reference voltage	V_{ref}			2.5 ± 0.025		V
Output voltage	V_{out}	at $\pm I_{pn}$, $R_b = 10k\Omega$,		2.5 ± 1.0		V
Supply voltage (±5%)	V _s			+5.0		V
Current consumption at at +5V	I _c			18		mA
Accuracy at I _{pn} (Excluding offset)	X _G			± 2		%
Linearity error	Σ_{L}	-25 to +85 °C		<1.0		%
Temperature coefficient of V _{out}	TV_out	-25 to +85 °C		± 0.1		%/k
Reaction time at 90% Of Ipn	t _{ra}					
Frequency bandwidth at -3db	BW		DC		20	kHz
di/dt accurately followed	di/dt					
Ambient operating temperature	T _A			-25 to +85		°C
Ambient storage temperature	T _s			-40 to +100		°C
Mass	m			80		g

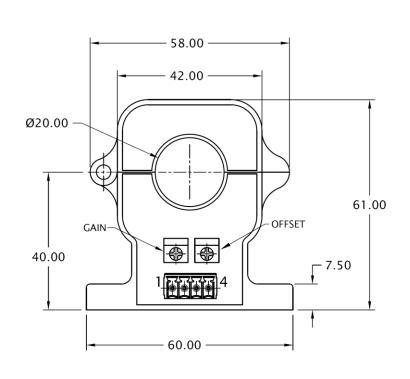
Input & Output Characteristics

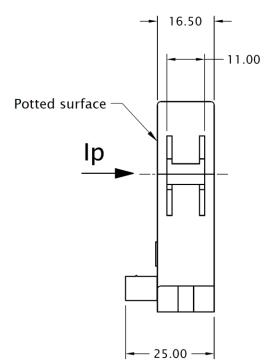


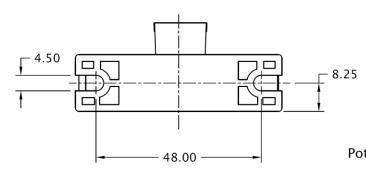


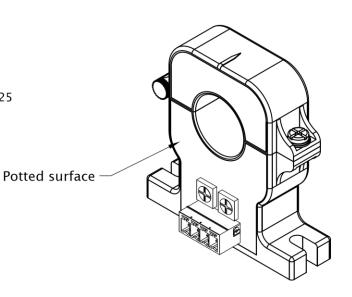
Mechanical dimensions



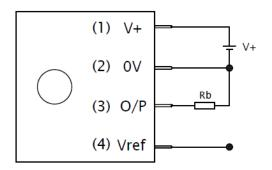








Connection Diagram



DC Hall Effect Current Sensor HJ050...500T09



- Connector on the product: Connector header, Part no-5441294, Phoenix contact
- Suggested mating connector: Connector housing, Part no- 5441223, Phoenix contact
- Sensor mounting: 2 Slots X Ø 4.5mm, M4 steel screws, recommended fastening torque 3 N-m
- It is recommended to centrally locate the current carrying conductor or completely fill the central opening for optimum performance
- Output increases when current (Ip) flows in the direction of arrow
- Ensure proper connection of Power supply to avoid damage to the Sensor

Safety



• This Sensor must be used in electric/electronic equipment with respect to applicable standards and safety requirements in accordance with the manufacturer's operating instructions.



- Caution, risk of electrical shock
- When operating the Sensor, certain parts of the module can carry hazardous voltage (eg. primary busbar, power supply).
- Ignoring this warning can lead to injury and/or cause serious damage.
- A protective housing or additional shield could be used.
- Over currents (»I_{PN}) can cause an additional voltage offset due to magnetic remanence.
- The temperature of the primary conductor shall not exceed 100 °C.
- This Sensors must be used in electrical or electronic systems as per the applicable standards.
- Protect non-isolated high-voltage current carrying parts against direct contact (e.g. with a protective housing)
- When installing the sensor, ensure that the safe separation (between primary circuit and secondary circuit) is maintained over the whole circuits and their connections.

General information:

Electrohms the reserves right to make modifications on products for improvements without prior notice.