

 $I_{pn} = 2000A_{rms}$





Features

• Plastic outer case compliant to UL 94-V0

Advantage

- Very good linearity
- Excellent accuracy
- Low temperature drift
- Wide frequency bandwidth
- Optimized response time
- High immunity to external interference
- No insertion losses
- Current overload capability

Applications

- AC variable speed drives and servo motor drives
- Static converters for DC motor drives
- Battery supplied applications
- Uninterruptible power supplies (UPS)
- Switched mode power supplies (SMPS)
- Power suppliers for welding applications

Application domain

- Commercial
- Industrial
- Railways

Standards

- EN50178
- EN50155
- UL508^{*}

Insulation Characteristics

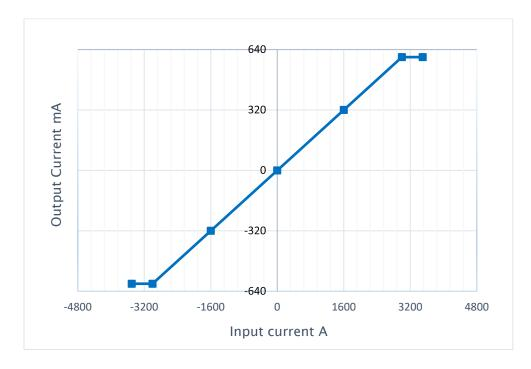
Parameters	Symbol	Value	Units	
Dielectric strength between primary and secondary terminals,50Hz, 60 seconds	V _d	6.0	kVrms	
Dielectric strength between shield and secondary terminals, 50Hz, 60 seconds.	V _d	1.0	kVrms	
Comparative tracking index	CTI	250	V	
Insulation resistance at 500 VDC	R _{is}	>100	MΩ	
Creepage distance		64.0	mm	
Clearance distance		50.0	mm	



Specifications (Unless otherwise specified temperature is 25°C)

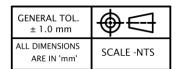
Parameters	Symbol	Condition	Min	Тур	Max	Units
Input current nominal	I _{pn}			2000		Arms
Input current measuring range	l _p		-3000		+3000	A
Burden resistance	R _b	with ±15V, ±1600A at 70°C	0		8	Ω
		with ±15V, ±2200A at 70°C	0		5	Ω
		with ±24V, ±2000A at 70°C	5		29	Ω
		with ±24V, ±3000A at 70°C	5		11	Ω
Secondary winding resistance	Rs	at 85°C		26		Ω
Output current at Ipn	I _{out}			400		mA
Number of secondary turns	Ns			5000		
Theoretical sensitivity	G _{th}			0.2		mA/A
Supply voltage	Vs	±5%	±15		±24	V
Current consumption	I _c	$V_s = \pm 24 V$		30+I _{out}		mA
Offset current	lo		-0.5		+0.5	mA
Temperature variation of I_o	l _{ot}	-40 to +85°C	-0.5		+0.5	mA
Linearity error	Σ			< 0.1		%
Overall accuracy at Ipn	X _G		-0.3		+0.3	%
Response time @ 90% of Ipn	tr	di/dt of 50 A/µs		< 1.0		μs
Frequency bandwidth	BW	-3dB, small signal bw	0		100	kHz
di/dt accurately followed	di/dt			>50		A/µs
Ambient operating temperature	T _A		-40		+85	°C
Ambient storage temperature	Ts		-45		+90	°C
Mass	m			1.700		kg

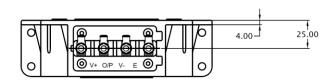
Input & Output Characteristics

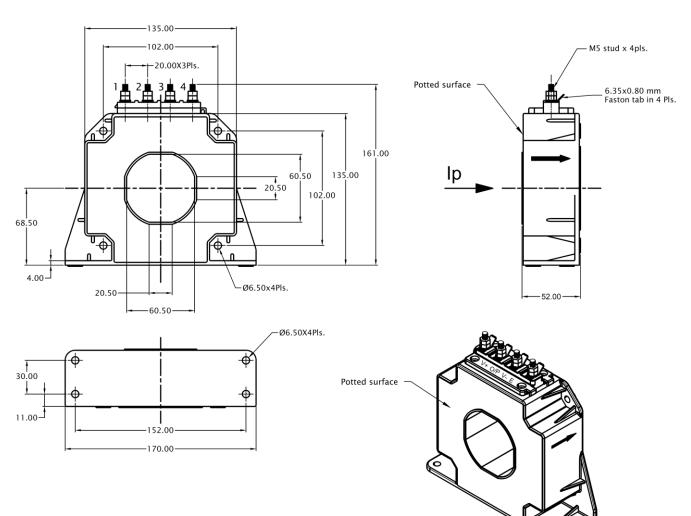




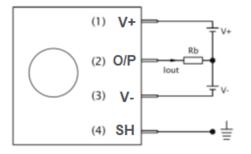
Mechanical dimensions







Connection Diagram



Hall Effect Current Sensor HE2K0T01-CB10



- Connector on the product: M5 Studs & Faston tab, part no- 61365-1, TE Connectivity AMP connectors
- Suggested mating connector: Faston receptacle terminal, part no- 63609-2, TE Connectivity AMP connectors
- Secondary connection M5 Studs in 4 places, recommended fastening torque 2.2 N-m
- Sensor mounting: Base mounting, 4 holes X Ø 6.5mm, M6 steel screws, recommended fastening torque 4.6 N-m
- Vertical mounting, 4 holes X Ø 6.5mm, M6 steel screws, recommended fastening torque 4.6 N-m
 It is recommended to centrally locate the current carrying conductor or completely fill the central opening for optimum performance
- Output is positive when current (I_p) flows in the direction of arrow
- * Designed to meet UL508

Safety



• This Sensor must be used in electric/electronic equipment with respect to applicable standards and safety requirements in accordance with the manufacturer's operating instructions.



- Caution, risk of electrical shock
- When operating the Sensor, certain parts of the module can carry hazardous voltage (eg. primary busbar, power supply).
- Ignoring this warning can lead to injury and/or cause serious damage.
- A protective housing or additional shield could be used.
- Over currents (»Ipn) can cause an additional voltage offset due to magnetic remanence.
- The temperature of the primary conductor shall not exceed 100 °C.
- This Sensors must be used in electrical or electronic systems as per the applicable standards.
- Protect non-isolated high-voltage current carrying parts against direct contact (e.g. with a protective housing)
- When installing the sensor, ensure that the safe separation (between primary circuit and secondary circuit) is maintained over the whole circuits and their connections.

General information:

Electrohms reserves the right to make modifications on products for improvements without prior notice.